





minerva* Chalk Venato

Solid performance...



FACTORY MACHINED FACE & EDGES, ALL FINISHED BY HAND

All **minerva*** worksurfaces are supplied ready for installation with smooth factory machined face & edges all finished by hand.

No need, therefore, for time consuming and messy preparation work as face & edges are finished and ready for fitting.



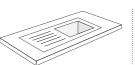
FASTER LEAD TIMES, QUICKER INSTALLATION

minerva* cuts the wait and cost usually associated with choosing solid worksurfaces, saving you time and money.



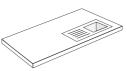
IMPERCEPTIBLE, SEAMLESS, SOLID JOINTS

Whether you are using the services of a professional installer or doing the job yourself, **minerva*** is designed to deliver the best possible aesthetic results.



PRE-FABRICATED FEATURES

Undermounted bowls teamed with designer drainer grooves, breakfast bars, splashbacks and upstands, these are just some of the added attractions of choosing **minerva*** for your kitchen.



SERVICE

Rather than fabricating on-site, bespoke worktops can be manufactured in our factory as per your unique kitchen designs.

...total design flexibility

minerva° solid worksurfaces are manufactured to a full 25mm thickness with colour throughout.

Welcome to **minerva***: the home of practical and solid kitchen worksurface material, manufactured using state-of-the-art technology.

Delivering a luxurious appearance, cool pleasing touch and robust performance day in, day out. With a 10-year guarantee against manufacturing defects, style is not compromised for quality.

Imperceptible, seamless joints with full design flexibility. Aspirations are a reality. Whether you dream of sweeping curves or contemporary lines, **minerva**° offers the flexibility to meet all your design needs without the cost of specialist installation. Please take a look through our brochure and contemplate some of the possibilities. Your imagination will provide the rest!



In 2022 we became part of the Carysil group of companies – world renowned for manufacture of quality sinks, taps and now worksurfaces.

4



minerva® Carrara White

Tap shown can be found in the Carysil Products range, visit carysil.co.uk $\,$

Factory machined face & edges, all finished by hand





minerva® Concrete Haze



minerva® Ice Crystal

All **minerva**° worksurfaces are supplied with smooth factory machined face and edges, all finished by hand

We cut and hand finish the worksurface face and edges for you, so they are delivered ready to fit, saving you valuable installation time and money.

No need to spend time on site making sure the finished face and edges are square and presentable, it's all been done for you.





6



minerva* Grey Crystal



minerva* Ice Crystal - stylish upstands are hygienic and easy to clean



minerva* Caramel Crunch - worksurfaces can be easily cut on-site to produce concaye and convex curved corners

CARYSIL



minerva[®] Marble Wash

Faster lead times... quicker installation

No specialist equipment, no specialist installation...no time wasted

With **minerva*** there is no waiting for complicated templates to be produced and risk expensive delays. All **minerva*** worksurfaces are factory machined and then finished by hand, delivered ready for installation...it's that quick, it's that simple.

The versatility of **minerva**° allows for any shape of your choice.

Both concave and convex curved corners can be easily cut on-site with standard woodworking tools by any experienced kitchen fitter.









minerva* Silver Haze with granite undermount sink module. Tap shown can be found in the Carysil Products range, visit carysil.co.uk



minerva* Carrara White is a veined décor reflecting the natural appeal of stone



minerva* Peak Stone with the cool touch of solid stone



 $\textbf{minerva}^{\bullet} \; \text{Sparkling White is reassuringly elegant with just the right amount of sparkle}$

Imperceptible, seamless, solid joints

Smooth flowing lines, even across the joint

Every **minerva**° joint is hygienic and seamless to touch. An imperceptible joint can be achieved with most décors. Our veined décors are completely unique, therefore visual difference between joints is to be expected.

There are no specialist preparation procedures required to achieve beautiful imperceptible, seamless joints





12



Pre-fabricated features

With fabrication built-in, **minerva**° saves valuable time when it comes to preparation and installation

All working faces and edges are factory machined and hand finished, which means there's no time wasted on site. Select an undermounted steel or acrylic sink from the **minerva**° collection.

Factory pre-fabricated for easy and quick installation.



minerva® Grey Storm

minerva° sink modules are made from a solid piece of material, the recessed sections may have a slightly different pattern on some décors due to the spread of the coloured chips.

Due to the production process of **minerva**° Copper Fleck worksurfaces, the particulate can be felt in the finished surface giving it a textured feel. This is quite normal and does not affect the use of the worksurface.



minerva* Copper Fleck





Steel 25mm internal radius undermount sinks

This is our original range of undermounted steel sinks with a 25mm corner radius. These sink modules have a recessed area around the sink cut out and include drainer grooves.

- 25mm radius corners
- Boiling tap compatible
- Plumbing kit supplied
- Fitting clips & sealant supplied

Steel 10mm internal radius undermount sinks

For a more contemporary feel look no further than our 10mm radius steel undermounts. The tighter 10mm radius and pressed drainer channels give a clean modern feel and the simple drainer groove finish allows for the tap to be located to your own requirements.

- 10mm radius corners
- Boiling tap compatible
- Plumbing kit supplied
- Fitting clips & sealant supplied

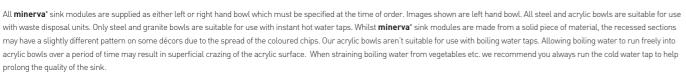


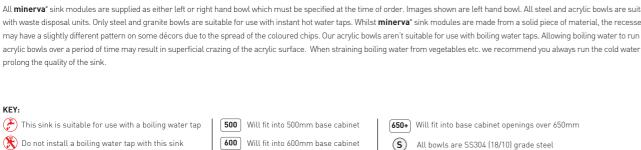


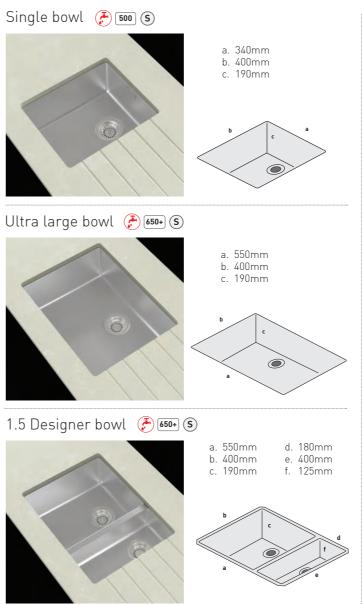


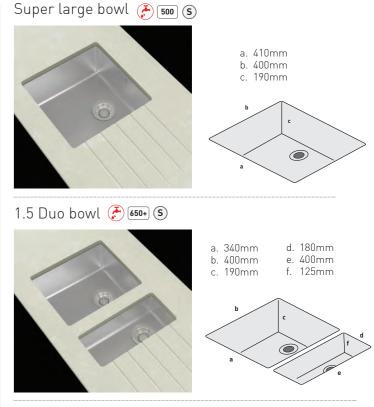


Super large bowl (650+ (S)











Granite undermount sinks

Our granite undermount selection offers great durability and a simple uncluttered design. Add the choice of 4 colourways and the options are plentiful.


- 12mm radius corners
- Boiling tap compatible
- Plumbing kit supplied
- Fitting clips supplied

Acrylic 25mm undermount sinks

Our 25mm acrylic sink modules are supplied with a seamless, factory fitted, white sink. Each module has a recessed drainer area and drainer grooves machined into the surface and then hand finished by our highly skilled fabricators.

- 25mm radius corners
- NOT compatible with boiling water taps
- Plumbing kit supplied
- Fully fabricated at our factory



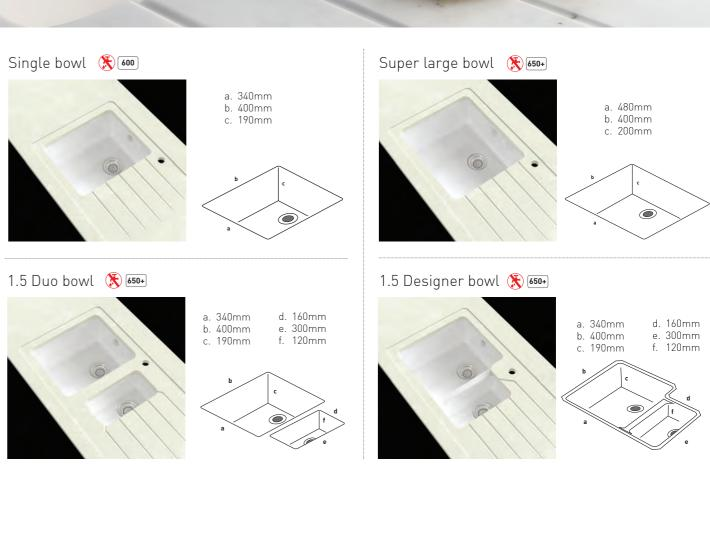




0

Gunmetal

Graphite







Integrated sinks

The ultimate sink module is here! For the ultimate in luxury our integrated sink has sides formed from minerva surface material to give the perfect match. Paired with a steel bowl in a choice of four finishes you can make this the centrepiece of your new kitchen.

- Plumbing kit supplied
- Fully fabricated at our factory
- Boiling tap compatible







minerva® décor collection



*Each of these worksurfaces are unique, reflecting the natural appeal of marble and stone.

Whilst **minerva*** sink modules are made from a solid piece of material, the recessed sections may have a slightly different pattern on some décors due to the spread of the coloured chips. Due to the nature of the particulate used in producing **minerva*** Copper Fleck solid worksurfaces, it is possible that some slight unevenness may be felt in the finished surface. This added texture is quite normal and does not affect the use of the worktop.



Price Group 1 (WH)

Price Group 2 (IC) Ice

 $\label{eq:continuous} \begin{tabular}{ll} (IC) Ice Crystal, (IB) Ice Blue, (PS) Peak Stone, (NG) Nimbus Grey, (GC) Grey Crystal, \end{tabular}$

(CC) Caramel Crunch,

Price Group 3

(CA) Carrara White*, (CF) Copper Fleck, (SW) Sparkling White, (SH) Silver Haze*, (CH) Concrete Haze*, (TH) Travertine Haze* (MW) Marble Wash*, (GS) Grey Storm*, (CV) Chalk Venato*

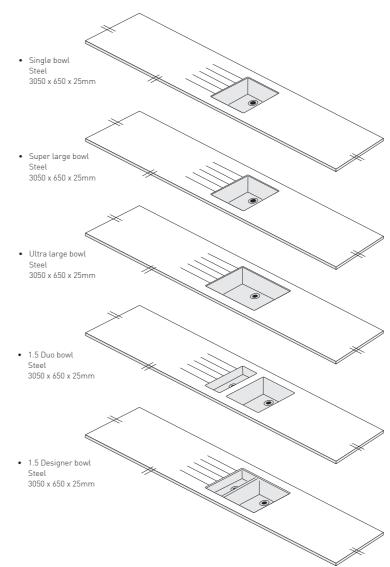
(BV) Blue Venato*

Price Group 4 (CT) Calcutta White*

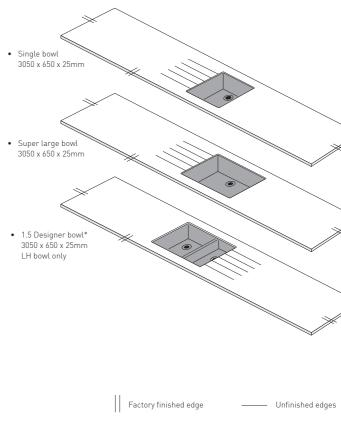
Standard range & sizes

Splashbacks & upstands Worksurfaces • Splashback 3050 x 600 x 12.5mm 3050 x 600 x 25mm 3050 x 650 x 25mm Splashback 1500 x 600 x 12.5mm 1500 x 600 x 25mm 1500 x 650 x 25mm 900 x 750 x 12.5mm Breakfast bar • Upstand 3050 x 70 x 12.5mm 2100 x 900 x 25mm 3050 x 150 x 12.5mm Sink Modules Acrylic sinks Steel 25mm internal radius undermount sinks • Single bowl Steel 3050 x 650 x 25mm White Acrylic 3050 x 650 x 25mm • Super large bowl Steel 3050 x 650 x 25mm 3050 x 650 x 25mm • 1.5 Duo bowl 1.5 Duo bowl White Acrylic Steel 3050 x 650 x 25mm 3050 x 650 x 25mm • 1.5 Designer bowl • 1.5 Designer bowl White Acrylic 3050 x 650 x 25mm 3050 x 650 x 25mm • Steel and granite bowls supplied separately for easy on site fixing • Acrylic and integrated bowls are factory fitted Factory finished edge ----- Unfinished edges • All décors are available in these sizes as standard

Steel 10mm internal radius undermount sinks

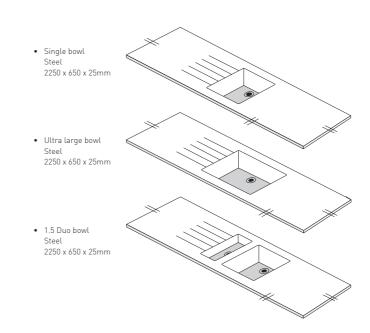


Granite undermount sinks



* All sink modules are available with LH or RH main bowl except Granite 1.5 Designer bowl

Integrated Sinks

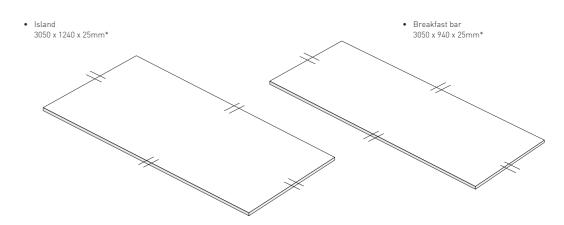






Islands & breakfast bars

Due to the continuing investment in our production processes, we are now able to offer larger islands and breakfast bars in some décors as standard items. This can save further time on site and with Calcutta, for instance, the full veined effect can run across your feature island.

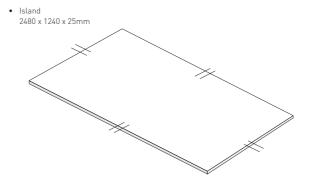


Factory finished edge

* sizes unique to Calcutta White only



minerva* Carrara White with integrated sink module. Tap shown can be found in the Carysil Products range, visit carysil.co.uk



Available in:
White | Sparkling White
Ice Crystal | Copper Fleck
Carrara White | Grey Crystal
Calcutta White

minerva®

Factory finished edge



minerva® Ice Blue



minerva* Sparkling White - hob cut-outs are prepared easily on-site making larger size island worktops ideal for food preparation and meal times



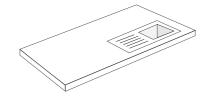
minerva° Nimbus Grey



minerva* Carrara White - edge detail can completely change the appearance of a worktop

Custom service

Your kitchen should be everything you've dreamed of



Our Custom Service department specialises in producing the extraordinary.

Rather than fabricating on-site, bespoke worktops can be manufactured in our factory as per your unique kitchen designs... we call it Custom Service.

All of our **minerva*** sinks and drainer grooves are located centrally within the standard sink module. With Custom Service, we can locate your sink and drainer grooves anywhere, often to the far left or far right of the worktop.

minerva° solid surfaces come with our 10 year guarantee* and are supported by the FIRA Gold Award for product excellence – this is testimony to the fact that we use only the most superior materials and our products are constantly tested to ensure they are manufactured to the highest standards.



minerva° has been developed for the domestic environment, especially the kitchen. Although no 'special' maintenance is needed, we recommend the following is adhered to, as prevention is always better than cure.



Routine cleaning

minerva* does not require any specialist cleaning regimes, most dirt and light residue will easily wipe off with a damp cloth and soapy water. The worksurface should then be rinsed with clean water and wiped dry. Persistent marks can be removed by using a mild abrasive cleaner, but harsh scouring powders should be avoided. If in doubt, consult our care and maintenance guide.



Heat

minerva's surface will withstand heat better than many alternative surface materials. However, all hot pots, pans and other heat generating devices should always be placed on a trivet or worktop protector rods to prevent extreme heat having prolonged and direct contact with the surface. Boiling water and cooking splashes do not harm the surface.



Staining

minerva*, unlike marble and granite, is not porous and will resist most household chemicals including alcohol and cosmetics, however, some chemicals and strong dyes can cause damage and discolouration. If spillage occurs, wipe off immediately and rinse area thoroughly.



Standard woodworking tools

minerva* can easily be cut on site ready for jointing using standard woodworking tools and equipment.

Accessories

- minerva* jointing kit (75ml adhesive sachet, sanding discs and grey abrasive pad to finish)
- Individual 75ml adhesive sachet
- Installation, care and maintenance DVD
- Stainless steel finish worktop protector rods (pack of 6)



 minerva* care kit (countertop cleaner, ergonomic foam sanding pad, microfibre cleaning cloth, 2x 320 grit sanding discs and grey abrasive pad)



Minor scratching

Kitchen utensils and crockery (particularly unglazed bases) can sometimes cause scratches that will be more evident on darker colours. The surface can be damaged by scratching or cutting with knives, so the use of a cutting board is essential. Any minor scratches can easily be removed using the grey abrasive pad and other items from the **minerva*** care kit. Please refer to the care and maintenance guide.



minerva® care kit

To help maintain your **minerva*** worksurface, a care kit is available from your retailer. This kit contains all you need to make minor repairs to the surface and a special cleaner that helps to maintain, protect and build up lustre, particularly on darker colours.



Our commitment to customer service

When you choose **minerva*** you do so secure in the knowledge that you are buying a proven, reliable product; a product that is truly at the forefront of modern worksurface technology.

Our Customer Care department is on hand to offer you help, support and advice all year round.

Call: 01773 521 300

*Guarantee covers manufacturing not installation.

In order to validate this warranty, the registration form included within each product must be completed and returned. Alternatively you can register your warranty online at www.minervawarranty.co.uk

Quality assured

- ✓ Barcol Hardness EN59
- ✓ Light Fastness ISO 4892
- ✓ Fungal Resistance EN ISO 846
- ✓ Food Safety EN V 1186
- ✓ Bacterial Resistance EN ISO 846
- Exposure to Dry Heat EN 438-2.8

